

Campus de Gualtar 4710-057 Braga



Computer Organization and Architecture

5th Edition, 2000

by William Stallings



I. OVERVIEW.

- 1. Introduction.
- 2. Computer Evolution and Performance.

II. THE COMPUTER SYSTEM.

3. System Buses. 4. Internal Memory. 5. External Memory. 6. Input/Output. 7. Operating System Support.

III. THE CENTRAL PROCESSING UNIT.

8. Computer Arithmetic. 9. Instruction Sets: Characteristics and Functions. 10. Instruction Sets: Addressing Modes and Formats. 11. CPU Structure and Function. 12. Reduced Instruction Set Computers (RISCs).

13. Instruction-Level Parallelism and Superscalar Processors.

IV. THE CONTROL UNIT.

14. Control Unit Operation.

- 15. Microprogrammed Control.
- V. PARALLEL ORGANIZATION.

16. Parallel Processing. Appendix A: Digital Logic. Appendix B: Projects for Teaching Computer Organization and Architecture. References. Glossary. Index. Acronyms.



I. OVERVIEW. (25-Jan-99)

1. Introduction.

2. Computer Evolution and Performance.

Organization and Architecture (1.1)

- Computer Architecture refers to those attributes of a system that have a direct impact on the logical execution of a program. Examples:
 - o the instruction set
 - o the number of bits used to represent various data types
 - o I/O mechanisms
 - o memory addressing techniques
- Computer Organization refers to the operational units and their interconnections that realize the architectural specifications. Examples are things that are transparent to the programmer:
 - o control signals
 - o interfaces between computer and peripherals
 - the memory technology being used
- So, for example, the fact that a multiply instruction is available is a computer architecture issue. How that multiply is implemented is a computer organization issue.

Structure and Function (1.2)

- Modern computers contain millions of electronic components
- The key to describing such systems is to recognize their hierarchical nature
 - They are a set of layers or levels of interrelated subsystems
 - Each level consists of a set of components and their inter-relationships
- The behavior of each level depends only on a simplified, abstracted characterization of the system at the next lower level
- At each level, the designer is concerned with:
 - o Structure: The way in which the components are interrelated
 - Function: The operation of each individual component as part of the structure.
- We will usually describe systems from the top-down, instead of bottom-up.

Function

- A functional view of the computer
- Basic functions that a computer can perform:
 - \circ Data Processing a wide variety of forms, but only a few fundamental methods or types
 - Data Storage long-term or short, temporary storage
- Data Movement
 - Input/Output when data are received from or delivered to a peripheral, a device connected directly to the computer
 - Data Communications when data is moved over longer distances, to or from a remote device

- Control of the above functions, by instructions provided by the user of the computer (i.e. their programs)
- 4 Possible types of operations with this basic structure
 Device for Processing Data in Storage
 Device for Processing Data En-route Between the Outside World and Storage

Structure

- Simplest possible view of a computer:
 - o Storage
 - o Processing
 - o Peripherals
 - o Communication Lines
- Internal Structure of the Computer Itself:
 - Central Processing Unit (CPU): Controls the operation of the computer and performs its data processing functions. Often simply referred to as processor.
 - o Main Memory: Stores data.
 - I/O: Moves data between the computer and its external environment.
 - System Interconnection: Some mechanism that provides for communication among CPU, main memory, and I/O.

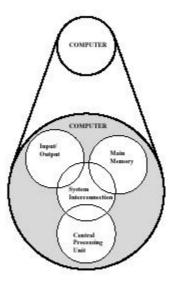


Figure 1.4 The Computer: Top-Level Structure

- Main Structural components of the CPU:
 - Control Unit: Controls the operation of the CPU and hence the computer.
 - Arithmetic and Logic Unit (ALU): Performs the computer's data processing functions.
 - Registers: Provides storage internal to the CPU.
 - CPU Interconnection: Some mechanism that provides for communication among the control unit, ALU, and registers.

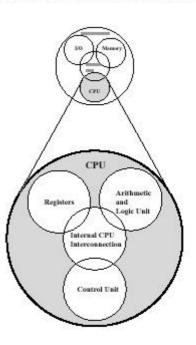
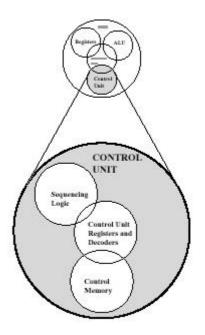


Figure 1.5 The Central Processing Unit (CPU)

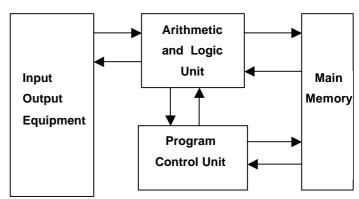
• (Microprogrammed) Control Unit Structure



A Brief History of Computers (2.1)

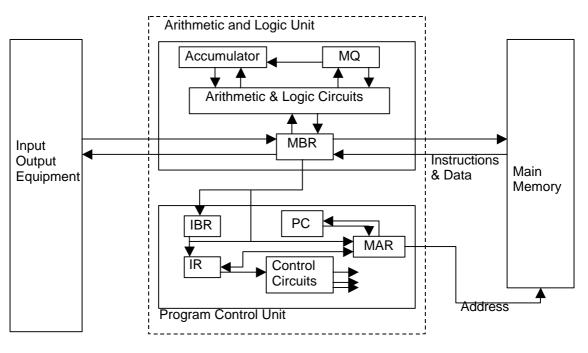
Figure 1.6 The Control Unit

- First Generation: Vacuum Tubes
 - o 1943-1946: ENIAC
 - first general purpose computer
 - designed by Mauchly and Eckert
 - designed to create ballistics tables for WWII, but too late -- helped determine H-bomb feasibility instead. General purpose!
 - 30 tons + 15000 sq. ft. + 18000 vacuum tubes + 140 KW = 5000 additions/sec
- von Neumann Machine
 - o 1945: stored-program concept first implement for EDVAC. Key concepts:
 - Data and instructions are stored in a single read-write memory
 - The contents of this memory are addressable by location, without regard to the type of data contained there
 - Execution occurs in a sequential fashion (unless explicitly modified) from one instruction to the next



- 1946: Princeton Institute for Advanced Studies (IAS) computer
 - Prototype for all subsequent general-purpose computers. With rare exceptions, all of today's computers have this same general structure, and are thus referred to as von Neumann machines.

General IAS Structure Consists of:

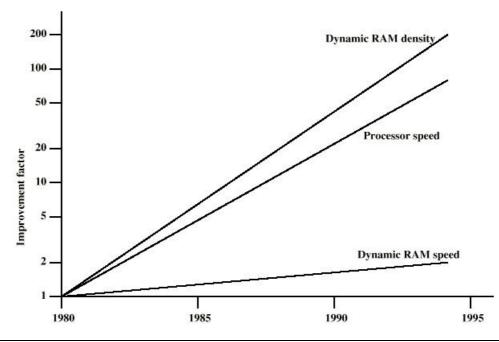


- o A main memory, which stores both data and instructions
- o An ALU capable of operating on binary data
- $\circ\,$ A control unit, which interprets the instructions in memory and causes them to be executed
- o I/O equipment operated by the control unit
- First commercial computers
 - o 1950: UNIVAC commissioned by Census Bureau for 1950 calculations
 - o late 1950's: UNIVAC II
 - greater memory and higher performance
 - same basic architecture as UNIVAC
 - first example of upward compatibility
 - o 1953: IBM 701 primarily for science
 - o 1955: IBM 702 primarily for business
- Second Generation: Transistors
 - o 1947: Transistor developed at Bell Labs
 - o Introduction of more complex ALU and control units
 - o High-level programming languages
 - o Provision of system software with computers
 - \circ The data channel an independent I/O module with its own processor and instruction set
 - The multiplexor a central termination point for data channels, CPU, and memory. Precursor to idea of data bus.
- Third Generation: Integrated Circuits
 - o 1958: Integrated circuit developed
 - o 1964: Introduction of IBM System/360
 - First planned family of computer products. Characteristics of a family:
 - Similar or Identical Instruction Set and Operating System

- Increasing Speed
- Increasing Number of I/O Ports
- Increasing Memory Size
- Increasing Cost
- Different models could all run the same software, but with different price/performance
- 1964: First PDP-8 shipped
 - o First minicomputer
 - o Started OEM market
 - o Introduced the bus structure
- Fourth Generation: No clear characterization
 - o Semiconductor memory
 - Replaced bulky core memory
 - Goes through its own generations in size, increasing by a factor of 4 each time: 1K, 4K, 16K, 64K, 256K, 1M, 4M, 16M on a single chip w/ declining cost and access time
 - o Microprocessors and personal computers
 - o Distributed computing
 - Larger and larger scales of integration

Designing for Performance (2.2)

- Evolution of Computer Systems
 - Price/performance
 - price drops every year
 - performance increases almost yearly
 - memory size goes up a factor of 4 every 3 years or so
 - $\circ~$ The basic building bocks for today's computers are the same as those of the IAS computer nearly 50 years ago
- Microprocessor Speed
 - o Density of integrated circuits increases by 4 every 3 years (e.g. memory evolution)
 - o Also results in performance boosts of 4-5 times every 3 years



Universidade do Minho – Dep. Informática - Campus de Gualtar – 4710-057 Braga - PORTUGAL- http://www.di.uminho.pt William Stallings, "Computer Organization and Architecture", 5th Ed., 2000

- Requires more elaborate ways of feeding instructions quickly enough. Some techniques:
 - Branch prediction
 - Data-flow analysis
 - Speculative Execution
- Performance Balance
 - o All components do not increase performance at same rate as processor
 - Results in a need to adjust the organization and architecture to compensate for the mismatch among the capabilities of the various components
- Example: Interface between processor and main memory
 - Must carry a constant flow of program instructions and data between memory chips and processor
 - o Processor speed and memory capacity have grown rapidly
 - Speed with which data can be transferred between processor and main memory has lagged badly
 - o DRAM density goes up faster than amount of main memory neededd
 - Number of DRAM's goes down
 - With fewer DRAM's, less opportunity for parallel data transfer
- Some solutions
 - o Make DRAM's "wider" to increase number of bits retrieved at once
 - Change DRAM interface to make it more efficient
 - Reduce frequency of memory access using increasingly complex and efficient cache structures
 - o Increase interconnect bandwidth with higher-speed buses and bus hierarchies
- I/O devices also become increasingly demanding
- Key is balance. Because of constant and unequal changes in:
 - o processor components
 - o main memory
 - I/O devices
 - o interconnection structures

designers must constantly strive to balance their throughput and processing demands.

